







Pupil's Book with Digital Resources

Evaluation and Adaptation Committee

Prof. Nayel Darweesh Al-Shara'h (Head)

Prof. Dina AbdulHameed Al-Jamal

Dr. Hamzah Ali Omari

Dr. Zeina Mohammad AlKaraki

Publisher: The National Center for Curriculum Development

The National Center for Curriculum Development is pleased to have your feedback and comments on this book through the following contact details:



06-5376262 / 237



06-5376266



P.O.Box: 2088 Amman 11941



@nccdjor



feedback@nccd.gov.jo



www.nccd.gov.jo

The Ministry of Education has decided to adopt this book for Jordanian schools in accordance with the approval of the Supreme Council of the National Curriculum Center in its meeting No. 3/2024 on 7/5/2024 and the approval of the Board of Education decision No. 38/2024 in its meeting No. 3/2024 on 26/6/2024 for the 2024/2025 academic year.

© Pearson Education Limited and York Press Ltd. 2024

ISBN: 978-9923-41-603-7

The Hashemite Kingdom of Jordan
Deposit number by the National Library Department
(2024/4/2384)

Primary indexing data for the book

Book titleJordan Team Together, Grade 1: Pupil's Book, Semester 1Prepared byJordan National Center for Curriculum Development

Publication data Amman: National Center for Curriculum Development, 2024

Classification number 372,6521

Descriptors /English Language//Courses//Basic Education/

Edition data First edition

The author bears full legal responsibility for the content of their work, and this work does not express the opinion of the National Library Department.



The right of Anna Osborn to be identified as the author of this Work has been asserted by her in accordance with the Copyright, Designs and Patents Act 1988.

The publishers would like to thank Stephen Thompson, Sian Mavor and Wendy Cherry for their contribution.

All rights reserved; no part of this publication may be reproduced, stored in a retrieval system, or transmitted in any form or by any means, electronic, mechanical, photocopying, recording, or otherwise without the prior written permission of the Publishers.

1445هـ / 2024 م :(First edition (trial

المركز الوطني لتطوير المناهج National Center for Curriculum Development





Pupil's Book with Digital Resources

Contents

Welcome Hello!	4
1 Family and friends	6
2 My school bag	14
3 Our classroom	22
4 My favourite toy	30
Learning Club	38
Picture dictionary	40
Progress path	44
Cutouts	47





Scope and sequence

	Unit	Unit objectives	Vocabulary	Grammar	Listening		
eome	Hello!	Introducing the characters; introducing colours and numbers	Numbers: one, two, three, four, five, six, seven, eight, nine, ten Colours: blue, green, orange, red, yellow, brown				
1	Family and friends	Introducing yourself; saying the names of family members	Family: boy, brother, dad, friend, girl, mum, sister Pets: cat Phonics: sing, six, sister, sun, dig, dad, doll, duck, cut, cap, cat, cup, apple, alligator, Ann, ant	What's your name? My name's, I'm How old are you? I'm Who's this? This is (my)	Recognising a few familiar everyday nouns and adjectives; understanding the main information when people introduce themselves; hearing the initial sound in simple words; recognising familiar words and phrases in short, simple songs or chants		
2	My school bag	Talking about school objects; using <i>have got</i> for possession	Classroom objects: bag, book, crayon, eraser, pen, pencil, pencil case, ruler Phonics: pen, pencil, pencil case, pink, rabbit, red, ruler, run, egg, elbow, elephant, bag, ball, book, boy	I've got I haven't got	Recognising a few familiar everyday nouns and adjectives; understanding basic phrases or sentences about things people have; recognising familiar words and phrases in short, simple songs or chants; hearing the initial sound in simple words		
	Our classroom	Talking about things in the classroom; saying where things are	In the classroom: chair, desk, door, floor, teacher, wall, whiteboard, window Phonics: teacher, teddy, ten, two, milk, moon, mouse, mum, wall, water, wave, whiteboard, igloo, in, ink, insect	What's this? It's a The book is on the chair. The pens are on the floor.	Recognising a few familiar everyday nouns and adjectives; understanding basic questions about what things are in their immediate surroundings or in pictures; recognising familiar words and phrases in short, simple songs or chants; understanding basic statements		
4	My favourite toy	Talking about favourite toys and their colours	Toys: ball, car, doll, plane, robot, teddy, train, yoyo Feelings: happy, sad Phonics: bat, bed, cap, cat, map, mat, red, sad, sit, tap, web, wet	What colour is it? It's I'm happy/sad. What's your favourite toy? It's my	Recognising a few familiar everyday nouns and adjectives; identifying common objects from descriptions, if spoken slowly and clearly; recognising familiar words and phrases in short, simple songs or chants; understanding basic phrases or sentences about things people have; hearing the initial, medial and final sound in simple words		


Meg's Learning Club

Picture dictionary
Progress path
Cutouts


Speaking	Reading	Writing	Phonics	Project	Viewing and presenting	Functions
Using basic informal expressions for greeting and leave-taking; using simple words to describe objects						
Repeating single words, if spoken slowly and clearly; introducing themselves; singing a simple song, if supported by pictures; saying the sounds for the letters of the alphabet, if supported by pictures	Following simple dialogues in short, illustrated stories	Tracing individual letters to represent sounds	s, d, c, a sing, sister, six, sun, dad, dig, doll, duck, cap, cat, cup, cut, alligator, Ann, ant, apple,	Making finger puppets of a family	Drawing a picture and sharing with the class; sharing project work with the class; sharing project work with family members	Introducing yourself and others
Repeating single words, if spoken slowly and clearly; talking about things they have, using a basic phrase; singing a simple song, if supported by pictures; saying the sounds for the letters of the alphabet, if supported by pictures	Following simple dialogues in short, illustrated stories	Tracing individual letters to represent sounds	p, r, e, b pen, pencil, pencil case, pink, rabbit, red, ruler, run, egg, elbow, elephant, bag, ball, book, boy	Making a school bag	Drawing a picture of classroom items and sharing with the class; showing and identifying items from the project; comparing items; sharing projects with family members	Naming school objects; saying what you've got
Repeating single words, if spoken slowly and clearly; naming everyday objects in their immediate surroundings or in pictures, if guided by questions or prompts; singing a simple song, if supported by pictures; saying the sounds for the letters of the alphabet, if supported by pictures; talking about things people have, using basic phrases	Following simple dialogues in short, illustrated stories	Tracing individual letters to represent sounds	t, m, w, i teacher, teddy, ten, two, milk, moon, mouse, mum, wall, water, wave, whiteboard, igloo, in, ink, insect	Making a pen pot	Drawing pictures and talking about objects and where they are; showing project work and identifying items in it; comparing items	Naming things in a classroom; describing where things are
Repeating single words, if spoken slowly and clearly; singing a simple song, if supported by pictures; talking about things people have, using a basic phrase; saying the sounds for the letters of the alphabet, if supported by pictures	Following simple dialogues in short, illustrated stories	Tracing individual letters to represent sounds; writing familiar words	CVC words bat, bed, cap, cat, map, mat, red, sad, sit, tap, web, wet	Making a toy box	Sharing pictures of toys and their colours; sharing pictures of favourite toys; presenting favourite toys; asking and answering questions about pictures; sharing project work	Naming toys and their colours; naming your favourite toy; saying how you feel



Colours and numbers



















































Lesson 5





🕦 😱 Listen and follow. Find Ann.






2 🦑 Look and find.



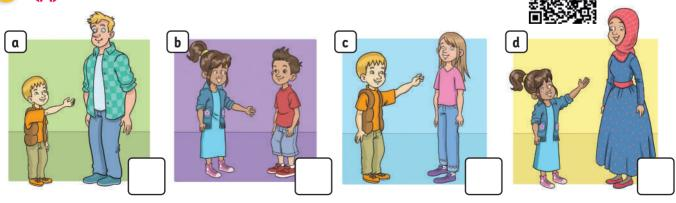




Listen, point and say.



Listen and number.



Listen and sing.



🕦 🞧 💭 Listen and say.

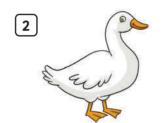




dig

2 (120) Listen, match and say.








Ss








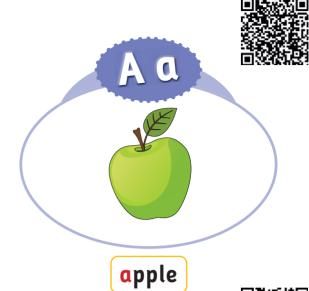






🕦 🞧 💭 Listen and say.





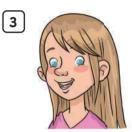
2 😱 🖋 Listen, circle and say.












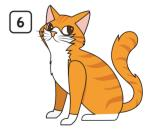








C



ca



Finger puppets



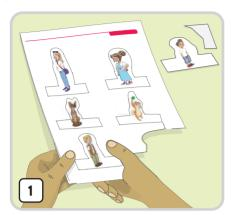


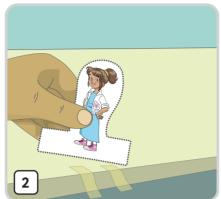


Viewing and presenting Make and show.

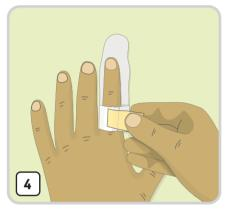




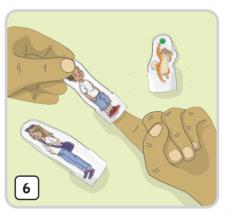


































3










2 Viewing and presenting ** Draw and share.



3 😱 💭 Listen. Then say.







(2)

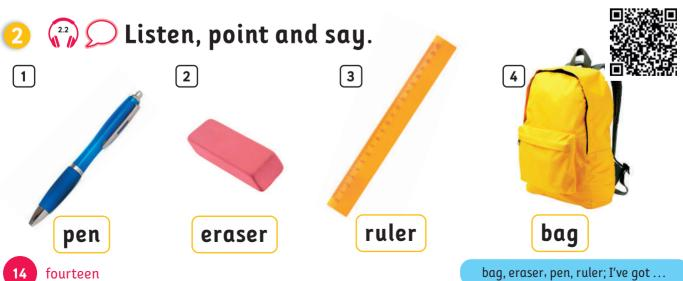
My school bag

bag, book, crayon, eraser, pen, pencil, pencil case; pink, rabbit, red, ruler, run, egg, elbow, elephant, ball, book, boy























2 PListen and number.









ᢃ 🞧 💭 Listen. Then say.







Lesson 5





1 Canal Collow. Find Lama.



🧿 🦑 Look and find.

























2 😱 💭 Listen, point and say.







Ь





(3) Listen and number.








👍 🖚 🖚 🎜 🚵 Listen and sing.



Phonics Pp Rr

🕦 😱 💭 Listen and say.

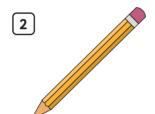




3

2 😱 🖋 Listen and say. Circle p and r.



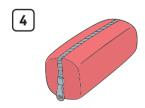




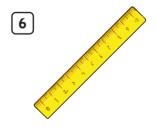
pink



red







pencil case

run

ruler








elephant

2 🔐 🖍 Listen, say and match.



1






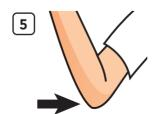




b











twenty

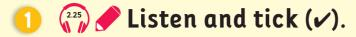
A school bag


























3










Viewing and presenting Draw and share.




















Language practice














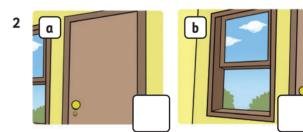


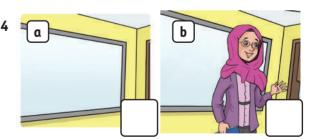






















Lesson 5



🥟 Look and find.







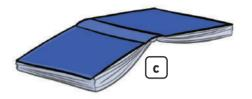













2 (3.13) Listen, point and say.





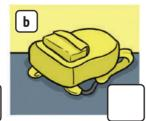


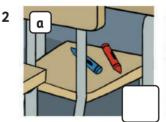


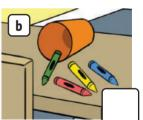


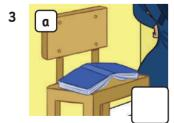
314 PListen and tick (🗸).



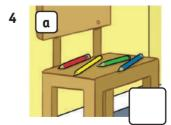
















🙆 😘 😘 🎵 🏞 Listen and sing.



Phonics Tt Mm

🕦 🎧 💭 Listen and say.





2 (32) 🖍 Listen, circle and say.



1






t m



t m



t m



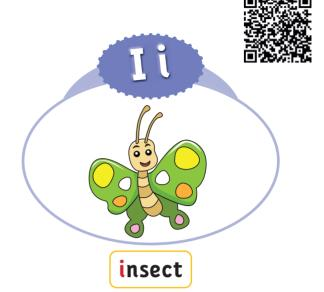
t m



t m

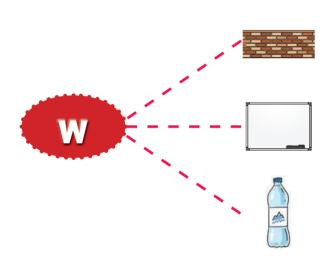




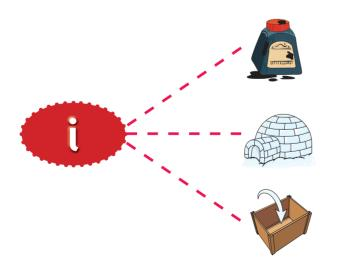


🙆 🔐 🖋 Listen, follow and say. Circle w and i.





whiteboard water



ink igloo in

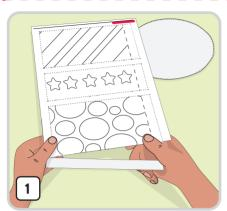






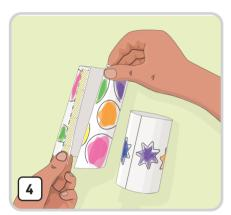
Viewing and presenting * Make and show.


























twenty-eight



1 (3.24) Listen and number.

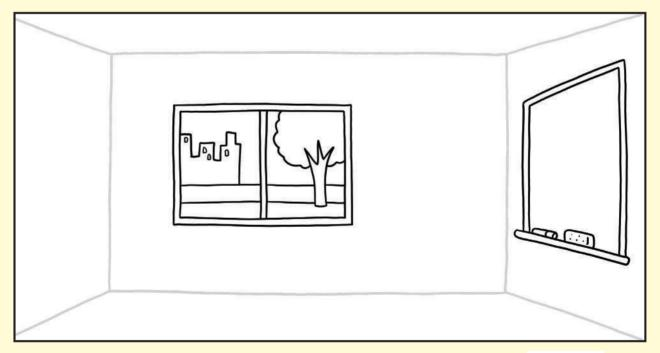








2 Viewing and presenting Draw and share.



🔞 🖚 💭 Listen. Then say.
























robot







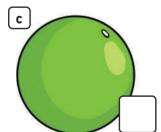







2 😘 🖍 Listen and number.









🔞 🎧 💭 Listen. Then say.








Lesson 5





🕦 🎧 Listen and follow. Find Sue.



- 🙎 🧳 Look and find.
- 32 thirty-two



1) (1) (1) Listen again. Then listen, look and match.





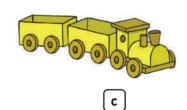














2 (3) D Listen, point and say.














yoyo









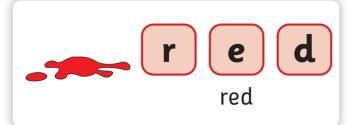















😢 🍘 🖍 Listen and repeat. Trace and say.































4

3







Phonics CVC words







Listen and look. Say, order and write.





a



t





a

b



A toy box

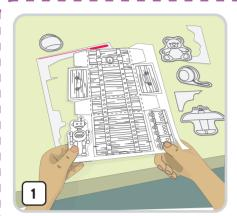
Lesson 11

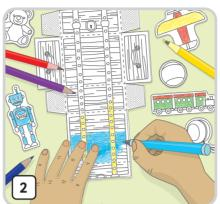


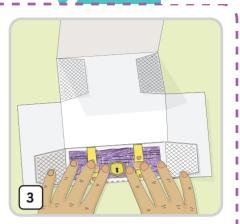


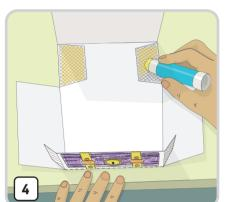
Viewing and presenting * Make and show.

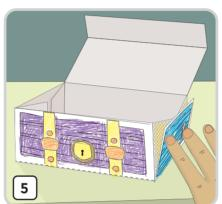


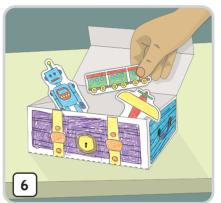




































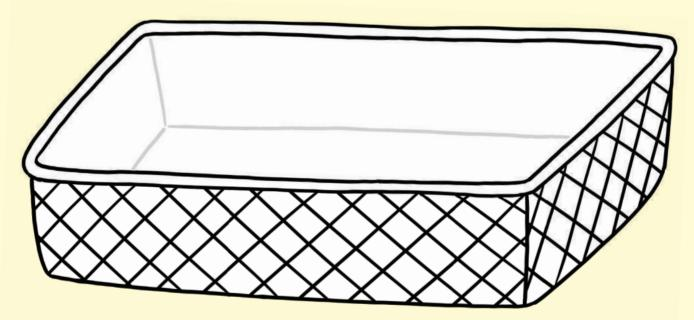








Viewing and presenting Draw and share.



Listen. Then say.





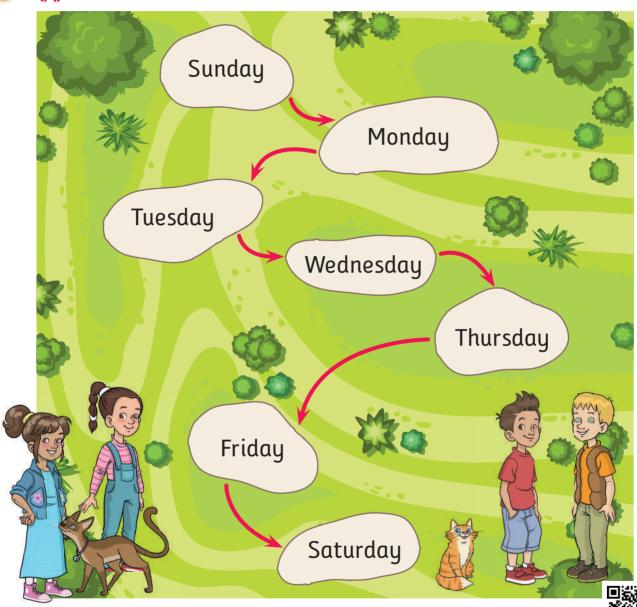




Language booster



🚺 🕼 Listen and follow.



- 🕗 👣 🖋 Listen, point and say.
 - 1 Sunday 2 Monday 3 Tuesday 4 Wednesday
 - 5 Thursday 6 Friday 7 Saturday







- 1 Sunday Tuesday 2 Wednesday Saturday
- 3 Thursday Monday 4 Friday Sunday
- 5 Wednesday Thursday 6 Saturday Monday
- 7 Sunday Thursday Tuesday Tuesday
- 🕜 💭 Look, order and say.

Monday Thursday Saturday Tuesday

Wednesday Sunday Friday

5 (Listen. Then say.







1

Family and friends

Picture dictionary

1 Pi Listen and trace.





dad



mum



brother



sister



boy



girl



cai



friend







bag



pen



book



pencil



crayon



pencil case



eraser



ruler





Listen and trace.





chair



teacher



desk



wall



door



whiteboard



floor



window





🚹 🙌 Listen and trace.





ball



robot





teddy



doll



irain




plane



yoyo

Brogress path



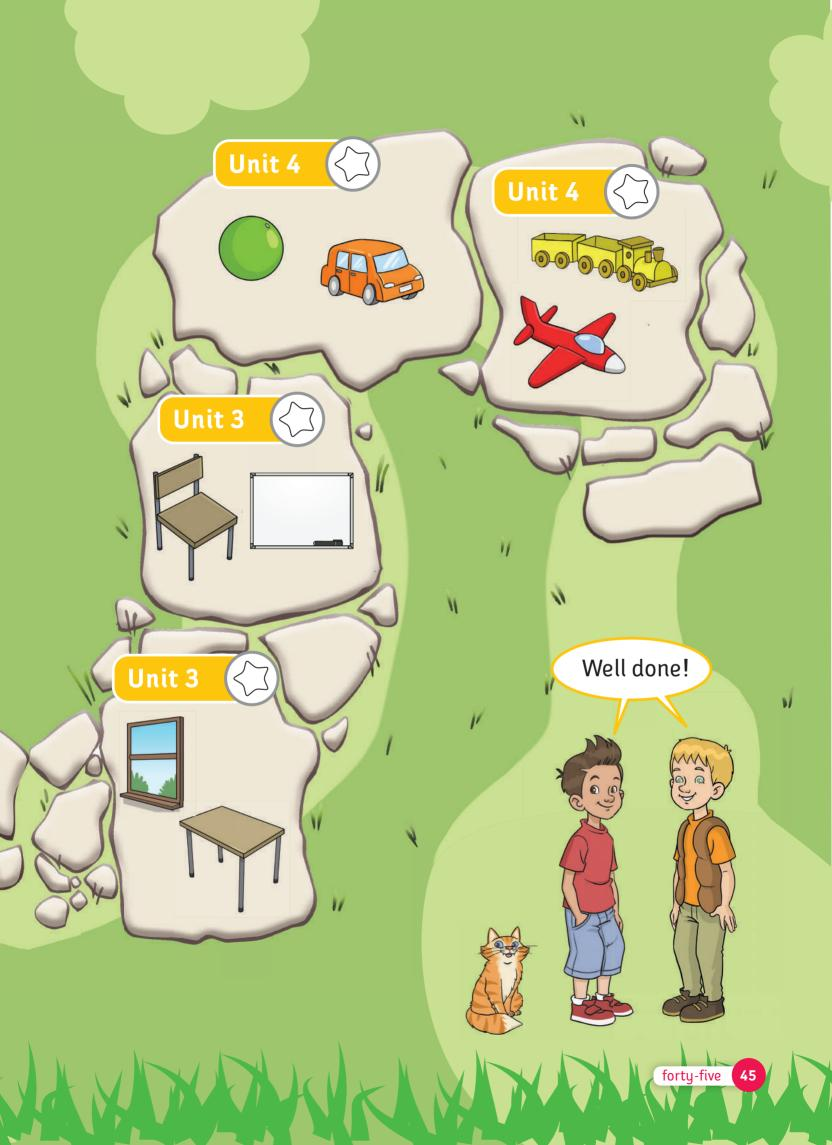


Image Credit(s):

123RF.com: acies 22, 23, 29, 42, Irina Schmidt 21, pockygallery 17, 41; **Alamy:** Pixel-Shot 23; **Getty Images:** Getty Images Incorporated 33, 37, 43, in4mal 25, itsabreeze photography 7, 13, 40, JGI 21, JGI/Jamie Grill 7, 13, 42, kupicoo 9, 13, 40, Laurence Mouton 21, Ryan McVay 14, 15, 41, SerrNovik 21, SolStock 22, 23, 29, 42; **Pearson Education Ltd:** Jon Barlow 20, 28, 36, Studio 8 6, 40; **Shutterstock.com:** Africa Studio 21, Anna Nahabed 7, 13, Arctic ice 14, 15, 41, Bjoern Wylezich 17, 41, Christian Delbert 22, 23, 29, 42, Dakalova Iuliia 33, 37, 43, Deep OV 6, DesignSpread 30, 31, 37, 43, dezign56 14, 15, 41, diegorayaces 21, ESB Professional 9, 30, 31, 37, 40, 43, fred Goldstein 15, Gelpi 15, 23, Ground Picture 39, Ivonne Wierink 33, 37, 43, Jeka 37, Jinga 37, Krakenimages.com 29, 31, LightField Studios 13, 21, Ljupco Smokovski 29, 31, Lopolo 6, 7, 13, 40, MalikNalik 22, 23, 42, Margo Harrison 25, 29, 42, Marko Poplasen 25, 42, Miljan Zivkovic 21, oksana2010 14, 15, 41, Rahhal 6, 40, Richard Peterson 33, 37, 43, Roman Samborskyi 9, 40, Rozochkalvn 13, 39, RTimages 30, 31, 37, 43, SergiyN 6, 7, 13, 40, StockBox24 30, 31, 37, 43, ViDI Studio 9, 13, 40, VIS Fine Art 25, 42, Vladvm 17, 41, Yellow Cat 17, 41; York Press Ltd.: 7, 23

Illustrated by Rafa & Nathalie Studio (unit 1 opener and story 1), Tamara Joubert (unit openers and stories) and Christos Skaltsas (Hyphen)

Cover Image: Rafa & Nathalie Studio, Robert Harding

Unit 1 Project

